SIEMENS

Data sheet

3VL3725-1DC36-0AA0

circuit breaker VL250N standard breaking capacity Icu=55kA, 415V AC 3-pole, line protection Trip Unit TM, LI In=250A, rated current IR=200...250A, overload protection, II=1200...2500A, short-circuit protection without auxiliary release without auxiliary/alarm switch

auxiliary/alarm switch		
Model		
type of the driving mechanism motor drive	No	
design of the overcurrent release	TM	
General technical data		
number of poles	3	
size of the circuit-breaker	3VL3	
mechanical service life (operating cycles) typical	20 000	
electrical endurance (operating cycles) typical	10 000	
utilization category	A	
performance class for circuit breaker	Ν	
reference code according to DIN 40719 extended according to IEC 204-2 according to IEC 750	Q	
operating frequency maximum	120 1/s	
Voltage		
Rated operational voltage Ue max.	690 V	
 insulation voltage rated value 	800 V	
• insulation voltage (Ui) at AC rated value	800 V	
surge voltage resistance rated value	8 kV	
operating voltage		
rated value maximum	690 V	
 for main current circuit at AC at 50 Hz maximum 	690 V	
 for main current circuit at AC at 60 Hz maximum 	690 V	
 for main current circuit at DC maximum 	500 V	
Protection class		
protection class IP	IP20	
protection function of the overcurrent release	LI	
Main circuit		
operating frequency		
• 1 rated value	50 Hz	
• 2 rated value	60 Hz	
Auxiliary circuit		
number of CO contacts for auxiliary contacts	0	
number of NC contacts for auxiliary contacts	0	
number of NO contacts for auxiliary contacts	0	
Suitability		
suitability for use	system protection	
Adjustable parameters		
adjustable current response value current of the current- dependent overload release initial value	200 A	
Product details		
product component		
trip indicator	No	
auxiliary switch	No	
voltage trigger	No	
undervoltage release	No	
 undervoltage release with leading contact 	No	
product extension optional motor drive	Yes	
Product function		
product function		

• of thermal overload trip unit	adjustable
 grounding protection 	No
 for neutral conductors short-circuit and overload proof 	No
overload protection	Yes
Short circuit	
operating short-circuit current breaking capacity (Ics)	
• at 240 V rated value	65 kA
• at 415 V rated value	55 kA
• at 500 V rated value	20 kA
at 690 V rated value	6 kA
maximum short-circuit current breaking capacity (Icu)	
• at 240 V rated value	65 kA
• at 415 V rated value	55 kA
• at 440 V rated value	25 kA
 at 480 V according to NEMA rated value 	25 kA
• at 500 V rated value	25 kA
 at 600 V according to NEMA rated value 	12 kA
• at 690 V rated value	12 kA
Connections	
arrangement of electrical connectors for main current circuit	front side
type of connectable conductor cross-sections for main contacts	
with flexible busbar	17 x 10 mm
• solid	25 185 mm²
 finely stranded with core end processing 	25 120 mm²
stranded type of connectable conductor cross-sections for auxiliary	25 185 mm²
contacts	
• solid	0.75 1.5 mm²
 finely stranded with core end processing 	0,75 1.0 mm²
type of electrical connection for main current circuit	screw-type terminals
Mechanical Design	
height	185.5 mm
width	104.5 mm
depth	106.5 mm
fastening method	fixed mounting
Environmental conditions	
ambient temperature during operation	
• minimum	0 °C
• maximum	70 °C
ambient temperature during storage	
• minimum	-40 °C
• maximum	80 °C
Approvals Certificates	
General Product Approval	
	Confirmation Miscellaneous
	DVE
	Vite
LEBEL BOTHER	*VC
General Product Ap-	
proval	Environment
EFF <u>Confirmation</u> <u>Miscellaneo</u>	
	firmations firmations
LIIL	EPD
Further information	
Information on the packaging	
https://support.industry.siemens.com/cs/ww/en/view/109813875	

Information- and Downloadcenter (Catalogs, Brochures,...)

http://www.siemens.com/lowvoltage/catalogs

Industry Mall (Online ordering system)

https://mall.industry.siemens.com/mall/en/en/Catalog/product?mlfb=3VL3725-1DC36-0AA0

Service&Support (Manuals, Certificates, Characteristics, FAQs,...) https://support.industry.siemens.com/cs/ww/en/ps/3VL3725-1DC36-0AA0

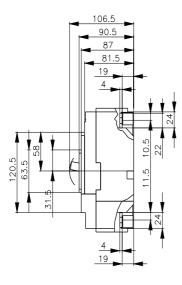
Image database (product images, 2D dimension drawings, 3D models, device circuit diagrams, ...) http://www.automation.siemens.com/bilddb/cax_en.aspx?mlfb=3VL3725-1DC36-0AA0

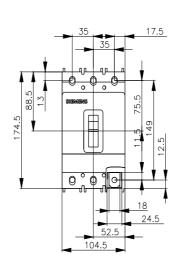
CAx-Online-Generator

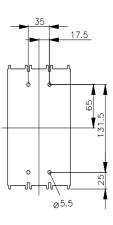
http://www.siemens.com/cax

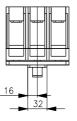
Tender specifications

http://www.siemens.com/specifications











6/25/2024 🖸